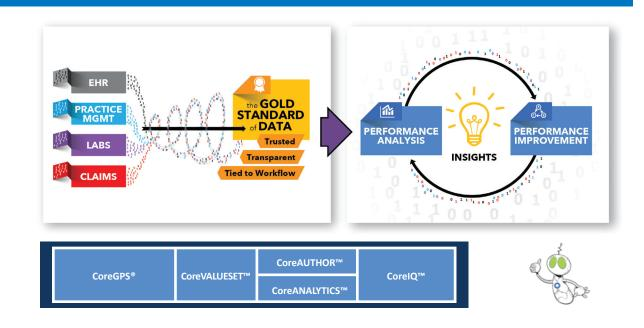
Encore's Core Product Suite: Moving Rapidly from Source to Value

Encore's tools, coupled with our consultants and methodologies, accelerate your ability to get trusted, transparent data out of your source systems-data you can then use to analyze and improve performance.

encore

HEALTH RESOURCES



Core **Product Descriptions**

eMeasures Data Tool and Knowledge Base

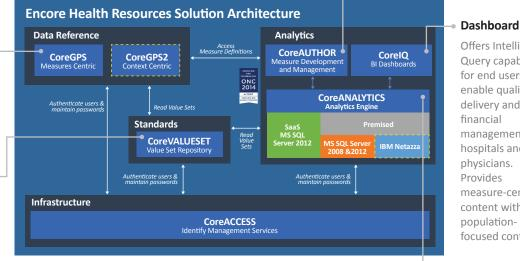
Guides EHR implementation and remediation to get the right data, standards, content, and workflow. Supports customized measures development.

Value Set Management •

Includes lists of specific values (terms and their codes) derived from single or multiple standard vocabularies (SNOMED, ICD-10, ICD-9, RxNorm, LOINC, etc.) used to define clinical concepts (e.g., patients with diabetes, clinical visit, reportable diseases) in eMeasures and required for population analysis. Sourced from regulatory and standards organizations.

End User eMeasures Specification Editing Tool •

Allows analysts to leverage the eMeasures knowledge base to edit and add. Provides simple way to define complex rules for calculating eMeasures using the built-in rule editor. Drives presentation in CoreIQ.



Offers Intelligence Query capabilities for end users to enable quality delivery and financial management for hospitals and physicians. Provides measure-centric content with a populationfocused context.

Smart, Skinny Analytics Engine •

Performs in-situ data derivation and measure calculations. Employs metadata from CoreGPS to derive intermediate and complex information from sourced data. Stores these derived elements and logical assertions alongside the detailed source evidence to enable detailed drill-downs, analysis, and reporting. Integrates measure results back into the CoreIQ to enable multi-level analysis and advanced ad-hoc reporting.

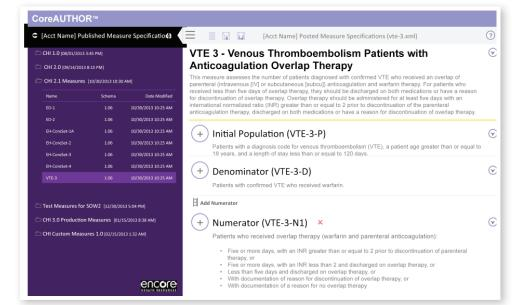
www.ENCOREHEALTHRESOURCES.com



Tools for Accelerating Value through Faster eMeasures Creation

Value Set									
Source Org.: <-All->			Program Release:	<-All->		Version Note: NITIAL LOAD Source Org: NOF Taxonomy: RxNorm			Not Posted/Activ Version: Dec 201
Taxonomy: Text: Parent Only	<-All->	>			▼ Iy				
Name		Source Org.	Taxonomy	Version		QDM Category: Medication Steward: AMA-PCPI Created By: NITIVAL LOAD Created Date: 11/13/2013 12:00:00 AM		00:00 AM	
ACE Inhibitor or ARB		NQF	RxNorm	Dec 2011	<u>^</u>	Modified By:	Modified Date:		
ACE Inhibitors		NQF	RoNorm	Dec 2011	_				
Activation of Emergency Medical System Education		NLM VSAC	SNOMED	Feb 2013		· · · · ·			
Activation of Emergency M	Medical	NLM VSAC	SNOMED	New Version		Value Set Version Terms Value D	escription	Taxonomy	
Active Labor		NLM VSAC	SNOMED	Feb 2013			nalapril Maleate 5 MG / Felodipine 5 MG Extended Rel ablet	ase RxNorm	-
Acute Myoca nfarction	ardial	NQF	ICD-9	Dec 2011		909242 A	mlodipine 10 MG / Benazepril hydrochloride 20 MG O apsule	al RxNorm	
Acute Myocardial		NQF	ICD-10	Dec 2011			Enalapril Maleate 5 MG Oral Tablet		
Acute Myocardial					311353 U	Lisinopril 2.5 MG Oral Tablet			
nfarction		NQF	SNOMED	Dec 2011		197438 C	aptopril 50 MG / Hydrochlorothiazide 15 MG Oral Tab	et RxNorm	
Acute Renal Failure		NQF	SNOMED	Dec 2011			Amlodipine 2.5 MG / Benazepril hydrochloride 10 MG Oral Capsule		
Acute Renal Failure		NQF	ICD-10	Dec 2011		0303.0V			*
Acute Renal	Failure	NQF	ICD-9	Dec 2011					
Acute Resnin	steel				-	Add Add Ver	sion Copy Edit	Delete	

Copyright 2013, Encore Health Resources, LLC. All Rights Rese



Landing Executive Scorecard Network Performance • Population Management • Population Management Detail Incentive Contracts • Care Coordination Clinical Analytics coreiq Heart Failure Metrics - Memoria coal Vancination Influenza Vaccination with Tobacco cessation 45-64 65-74 75-84 sment of Tobacco use Readmission Rate (30 Day) er Therapy for Left ne (ACE) I 20 Post-Discharge Appointment for Heart Failure Patients gmt Program formance Gr Attending M Joseph Da Donna Che Susan Mis James Sw Angela Ha ۲ 0 0 140 120

CoreGPS[®]

- Ensures data quality at the source
- Reduces data analysis and source-to-target mapping by 50% or more
- Includes 350+ eMeasures including +1300 value sets mapped to 110,000 data elements

CoreAUTHOR™

- Provides graphical user interface, allowing non-programmers to add or modify eMeasures, accelerating analysis and dashboard creation
- Automates the manual processes, reducing chance for human error

CorelQ™

- Delivers dashboards for clinical and business owners
- Provides drill-down capabilities for root-cause analysis to drive corrective action